DATA

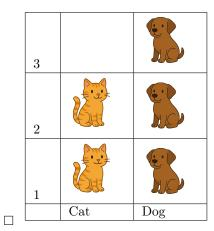
A PICTOGRAPH

A.1 REPRESENTING DATA

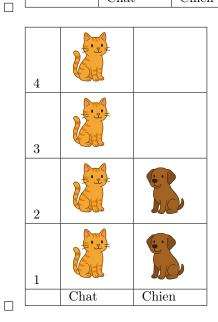
MCQ 1: Some animals in the bedroom:



Choose the correct answer:




3		
2		
1		
	Chat	Chien

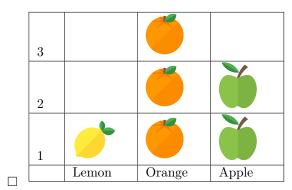


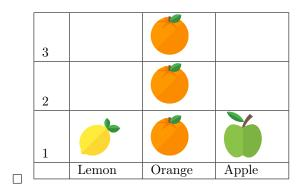
 \mathbf{MCQ} 2: In the fruits in the box:




Choose the correct answer:







 \mathbf{MCQ} 3: In the vegetables in the box:



Choose the correct answer:

3			
2			
1			
	Carotte	Maïs	Pomme de terre

3			
2			
1			
	Carotte	Maïs	Pomme
			de terre

3			
2			
1			
	Carotte	Maïs	Pomme de terre

A.2 INTERPRETING PICTOGRAPHS

 $\mathbf{Ex}\ \mathbf{4:}\$ In his class, Hugo asks the students: "What do you fear the most?"

He represents the result with a pictograph

5	%			
4	~%.			
3	ye .	00		
2	The state of the s	Some .		
1	The state of the s	00		379
	Spider	Monster	Shark	Ant

How many students select shark as the most feared?

students

Which is the most feared?

 \square Spider

 \square Monster

 \square Shark

Which is the least feared?

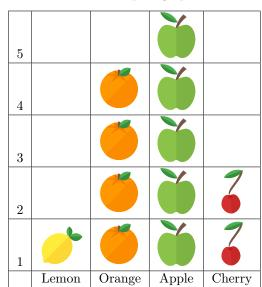
 \square Spider

 $\square \; \mathrm{Ant}$

 \square Shark

 \mathbf{Ex} 5: In his class, Hugo asks the students: "What is your favorite fruit?"

He represents the result with a pictograph



How many students select orange as favorite fruit?

students

Which fruit is the most popular?

\sqcup Orange							
\square Apple							
Ex 6: In his class, Hugo asks the students: "What is your favorite food?" He represents the result with a pictograph							
	5						
	4						
	3						
	2						
	1						
		Carrot	Cucumber	Corn	Potato		
How m	How many students select corn as favorite food?						
students							
Which food is the most popular?							
\Box Carrot							
\square Cucumber							
\square Corn							
Which food is the least popular?							
\Box Carrot							
	□ Potato						
\square Corn							

 \Box Lemon \Box Orange \Box Apple

 $\square \ \mathrm{Lemon}$

Which fruit is the least popular?